Zilog High Performance 8-Bit Microcontrollers Z8 Encore! XP® F0822 Series

Product Brief

PB011112-0308



Overview

Zilog's Z8 Encore! XP[®] F0822 Series devices are Flash microcontrollers based on Zilog's eZ8[™] CPU. Z8 Encore! XP F0822 Series devices set a new standard for performance and On-Chip peripherals.

Z8 Encore! XP F0822 Series devices support up to 8 KB of Flash Program Memory and 1 KB register RAM. The F0822 Series devices feature up to five channels of 10-bit analog-to-digital conversion for measuring analog signals. These devices include two enhanced 16-bit timer blocks featuring PWMs and Capture and Compare.

Up to 19 vectored interrupts with programmable priorities provide increased application flexibility.

The new single-pin debugger and programming interface simplifies code development and allows for easy in-circuit programming.

The full-duplex UART provides serial communications and IrDA encoding and decoding capability. SPI and I^2C ports allow easy incorporation into any system.

Product Block Diagram

4–8 KB Flash	1 KB RAM	Up to 5 Channels 10-Bit ADC						
Two 16-Bit Timers/PWM	20 MHz	POR/VBO and Reset Control						
SPI, I ² C, UART	eZ8™ CPU	Watchdog Timer with RC Oscillator						
with IrDA	On-Chip Debugger	Crystal/ RC Oscillator						
Up to 19 General-Purpose I/O Pins								

Features

Key features of Z8 Encore! XP F0822 Series include:

- 20 MHz eZ8 CPU core
- Up to 8 KB Flash memory with in-circuit programming capability
- 1 KB register RAM
- Optional 2- or 5-channel, 10-bit analog-todigital converter (ADC)
- Full-duplex 9-bit UART with bus transceiver Driver Enable Control
- I²C ports
- Serial Peripheral Interface (SPI)
- Infrared Data Association (IrDA)-compliant infrared encoder/decoders
- Two 16-bit timers with capture, compare, and PWM capability
- Watchdog Timer (WDT) with internal RC oscillator
- 11 to 9 I/O pins depending upon package
- Up to 19 interrupts with configurable priority
- On-Chip Debugger (OCD)
- Voltage Brownout (VBO) protection
- Power-On Reset (POR)
- Crystal oscillator with three power settings and external RC network option
- 2.7 V to 3.6 V operating voltage with 5 V-tolerant inputs
- 20-/28-pin packages
- 0 °C to +70 °C standard temperature and -40 °C to +105 °C extended temperature operating ranges

eZ8[™] CPU Features

Key features of eZ8 CPU include:

- New instructions for improved performance including BIT, BSWAP, BTJ, CPC, LDC, LDCI, LEA, MULT, and SRL
- New instructions support 12-bit linear addressing of the Register File
- Compatible with existing Z8[®] code
- Up to 10 MIPS operation
- C-Compiler friendly
- 2 to 9 clock cycles per instruction

Z8 Encore! XP[®] F0822 Series Development Kit

Z8 Encore! XP F0822 Series Development Kit includes the following:

Hardware

The hardware components include:

- Z8 Encore! XP F0822 Series development board
- Smart Cable
- 5 V DC power supply

Software (on CD-ROM)

The software components on the CD-ROM include:

- ZDS II—Z8 Encore![®] IDE with ANSI C-Compiler
- Sample code
- Document Browser
- Acrobat Reader

Documentation

The documentation include:

- Quick Start Guide
- Z8 Encore! XP F0822 Series technical documentation (on CD-ROM)



Architecture

Figure 1 displays the Z8 Encore! XP[®] F0822 Series block diagram.

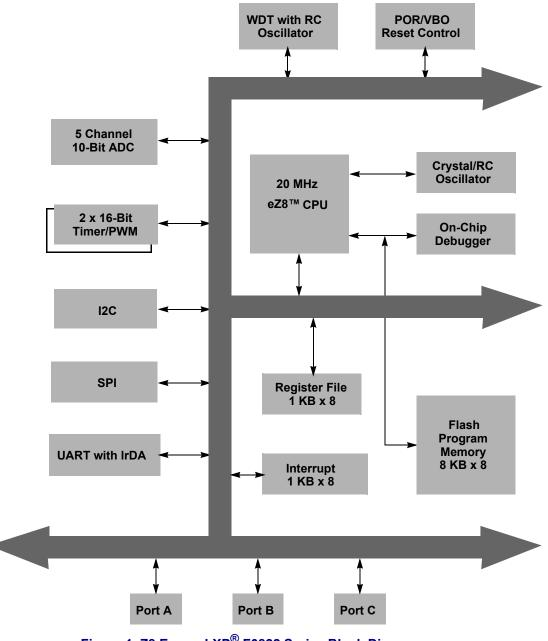


Figure 1. Z8 Encore! XP[®] F0822 Series Block Diagram

Ordering Information

Order Z8 Encore! XP[®] F0822 Series from Zilog[®], using the following part numbers. For more information regarding ordering, consult your local Zilog sales office. Zilog website <u>www.zilog.com</u> lists all regional offices and provides additional Z8 Encore! XP product information.

Lagun Lagun Lagun ZaF08xx with 8 KB FI	ц sej J ash, 10-	W W W W W W W W W W W W W W W W W W W	-o-l of I/O Lines	Digital (and 16-Bit Timers w/PWM	at 10-Bit A/D Channels	l²C	SPI	UARTs with IrDA	Description
Standard Temperatur	e: 0 °C t	o 70 °C								
Z8F0821HH020SC	8 KB	1 KB	11	16	2	2	1	0	1	SSOP 20-pin package
Z8F0821PH020SC	8 KB	1 KB	11	16	2	2	1	0	1	PDIP 20-pin package
Z8F0822SJ020SC	8 KB	1 KB	19	19	2	5	1	1	1	SOIC 28-pin package
Z8F0822PJ020SC	8 KB	1 KB	19	19	2	5	1	1	1	PDIP 28-pin package
Extended Temperatu	re: -40 °C	C to +10)5 °C							
Z8F0821HH020EC	8 KB	1 KB	11	16	2	2	1	0	1	SSOP 20-pin package
Z8F0821PH020EC	8 KB	1 KB	11	16	2	2	1	0	1	PDIP 20-pin package
Z8F0822SJ020EC	8 KB	1 KB	19	19	2	5	1	1	1	SOIC 28-pin package
Z8F0822PJ020EC	8 KB	1 KB	19	19	2	5	1	1	1	PDIP 28-pin package

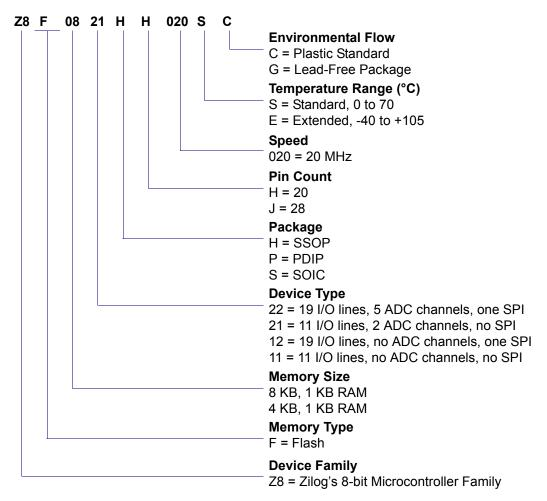
Jagun Lagun Z8F08xx with 8 KB Fla	Flash	RAM	I/O Lines	Interrupts	16-Bit Timers w/PWM	10-Bit A/D Channels	l²c	SPI	UARTs with IrDA	Description
Standard Temperature	: 0 °C t	o 70 °C								
Z8F0811HH020SC	8 KB	1 KB	11	16	2	0	1	0	1	SSOP 20-pin package
Z8F0811PH020SC	8 KB	1 KB	11	16	2	0	1	0	1	PDIP 20-pin package
Z8F0812SJ020SC	8 KB	1 KB	19	19	2	0	1	1	1	SOIC 28-pin package
Z8F0812PJ020SC	8 KB	1 KB	19	19	2	0	1	1	1	PDIP 28-pin package
Extended Temperature	e: -40 °0	C to +10)5 °C							
Z8F0811HH020EC	8 KB	1 KB	11	16	2	0	1	0	1	SSOP 20-pin package
Z8F0811PH020EC	8 KB	1 KB	11	16	2	0	1	0	1	PDIP 20-pin package
Z8F0812SJ020EC	8 KB	1 KB	19	19	2	0	1	1	1	SOIC 28-pin package
Z8F0812PJ020EC	8 KB	1 KB	19	19	2	0	1	1	1	PDIP 28-pin package

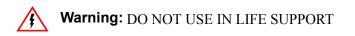
Jagun Engling V Tre Z8F04xx with 4 KB Fla	ц sej J ash, 10-	ଅ ସୁଧ୍ୟ Bit Ana	I/O Lines	Digital (00 16-Bit Timers w/PWM	apt 10-Bit A/D Channels	l²C	SPI	UARTs with IrDA	Description
Standard Temperature	e: 0 °C t	o 70 °C								
Z8F0421HH020SC	4 KB	1 KB	11	16	2	2	1	0	1	SSOP 20-pin package
Z8F0421PH020SC	4 KB	1 KB	11	16	2	2	1	0	1	PDIP 20-pin package
Z8F0422SJ020SC	4 KB	1 KB	19	19	2	5	1	1	1	SOIC 28-pin package
Z8F0422PJ020SC	4 KB	1 KB	19	19	2	5	1	1	1	PDIP 28-pin package
Extended Temperatur	e: -40 °C	C to 105	5 °C							
Z8F0421HH020EC	4 KB	1 KB	11	16	2	2	1	0	1	SSOP 20-pin package
Z8F0421PH020EC	4 KB	1 KB	11	16	2	2	1	0	1	PDIP 20-pin package
Z8F0422SJ020EC	4 KB	1 KB	19	19	2	5	1	1	1	SOIC 28-pin package
Z8F0422PJ020EC	4 KB	1 KB	19	19	2	5	1	1	1	PDIP 28-pin package

Jaquin N Tured Z8F04xx with 4 KB Fla	-	RAM	I/O Lines	Interrupts	16-Bit Timers w/PWM	10-Bit A/D Channels	1 ² C	SPI	UARTs with IrDA	Description
Standard Temperature	: 0 °C t	o 70 °C								
Z8F0411HH020SC	4 KB	1 KB	11	16	2	0	1	0	1	SSOP 20-pin package
Z8F0411PH020SC	4 KB	1 KB	11	16	2	0	1	0	1	PDIP 20-pin package
Z8F0412SJ020SC	4 KB	1 KB	19	19	2	0	1	1	1	SOIC 28-pin package
Z8F0412PJ020SC	4 KB	1 KB	19	19	2	0	1	1	1	PDIP 28-pin package
Extended Temperature	e: -40 °C	C to 105	°C							
Z8F0411HH020EC	4 KB	1 KB	11	16	2	0	1	0	1	SSOP 20-pin package
Z8F0411PH020EC	4 KB	1 KB	11	16	2	0	1	0	1	PDIP 20-pin package
Z8F0412SJ020EC	4 KB	1 KB	19	19	2	0	1	1	1	SOIC 28-pin package
Z8F0412PJ020EC	4 KB	1 KB	19	19	2	0	1	1	1	PDIP 28-pin package
Z8F08200100KITG										Z8 Encore! XP [®] F0822 Development Kit
ZUSBSC00100ZACG										USB Smart Cable Accessory Kit
ZUSBOPTSC01ZACG										Opto-Isolated USB Smart Cable Accessory Kit
ZENETSC0100ZACG										Ethernet Smart Cable Accessory Kit
Note: Replace C with G for lead-free packaging.										



Part Number Suffix Designations





LIFE SUPPORT POLICY

ZILOG'S PRODUCTS ARE NOT AUTHORIZED FOR USE AS CRITICAL COMPONENTS IN LIFE SUPPORT DEVICES OR SYSTEMS WITHOUT THE EXPRESS PRIOR WRITTEN APPROVAL OF THE PRESIDENT AND GENERAL COUNSEL OF ZILOG CORPORATION.

As used herein

Life support devices or systems are devices which (a) are intended for surgical implant into the body, or (b) support or sustain life and whose failure to perform when properly used in accordance with instructions for use provided in the labeling can be reasonably expected to result in a significant injury to the user. A critical component is any component in a life support device or system whose failure to perform can be reasonably expected to cause the failure of the life support device or system or to affect its safety or effectiveness.

Document Disclaimer

©2008 by Zilog, Inc. All rights reserved. Information in this publication concerning the devices, applications, or technology described is intended to suggest possible uses and may be superseded. ZILOG, INC. DOES NOT ASSUME LIABILITY FOR OR PROVIDE A REPRESENTATION OF ACCURACY OF THE INFORMATION, DEVICES, OR TECHNOLOGY DESCRIBED IN THIS DOCUMENT. ZILOG ALSO DOES NOT ASSUME LIABILITY FOR INTELLECTUAL PROPERTY INFRINGEMENT RELATED IN ANY MANNER TO USE OF INFORMATION, DEVICES, OR TECHNOLOGY DESCRIBED HEREIN OR OTHERWISE. The information contained within this document has been verified according to the general principles of electrical and mechanical engineering.

Z8, Z8 Encore!, and Z8 Encore! XP are registered trademarks of Zilog, Inc. All other product or service names are the property of their respective owners.