



Z86C08 High Temperature ROM MCU Advance Product Brief

APB024502-0413

Z86C08 HIGH-TEMPERATURE ROM MCU ADVANTAGES

- Guaranteed to operate at prolonged high temperatures
- . No loss of data retention
- Best-in-class performance
- Improved reliability
- . Extended product lifetimes
- Cost savings

APPLICATIONS

- Automotive Systems
- · Aircraft Propulsion Systems
- High-Power Motors
- High-Power Generators
- Natural Resource Exploration/Production
- HVAC Applications
- Industrial/Instrumentation Systems
- Distribution Control
- Military Systems

Durable General-Purpose ROM MCU Withstands High Heat Environments

Overview

Zilog's High Temperature Masked ROM Z86C08 MCU is suitable for applications that require a general-purpose MCU to operate at sustained elevated temperatures. Unlike Flash-based MCUs that are guaranteed to operate at 150°C for only 40 to 310 days, the High Temperature Z86C08 MCU can operate at a prolonged temperature of 150°C for many years without experiencing program memory data retention issues. Such applications can include under-the-hood automotive applications, aircraft propulsion systems, HVAC applications, high-power motor/generator systems, industrial, instrumentation, and distributed control applications (e.g., natural resources exploration & production), as well as military applications.

For applications demanding powerful I/O capabilities, the Z86C08 MCU's dedicated input and output lines are grouped into three ports, and are configurable under software control to provide timing, status signals, or parallel I/O.

Two on-chip counter/timers, with a large number of user-selectable modes, offload the system of administering real-time tasks such as counting/timing and I/O data communications.

Features

- Fast Instruction Pointer (1 ms @ 12 MHz)
- 2 Analog Comparators
- Program Options:
 - Low Noise
 - ROM Protect
 - Auto Latch
 - Always-Enabled Watchdog Timer (WDT)
 - RC Oscillator
 - o 32kHz Operation
- WDT/Power-On Reset (POR)
- On-Chip Oscillator that accepts Crystal, Ceramic Resonance, LC, RC, or External Clock
- 2 KB Program ROM
- 125 Bytes RAM
- Minimal components ensures high reliability (no electrolytic capacitors)
- Modify the application code to suite your own application requirements
- 3.5V to 5.5V operation from -40°C to 150°C

Operating Characteristics

- 12 MHz Operation
- 3.5V-5.5V Operating Voltage
- Low Power Consumption: 50mW, typical

Counter/Timer Structure

• 2 Programmable 8-Bit Counter/Timers, each with 6-Bit Programmable Prescaler

Input/Output and Interrupts

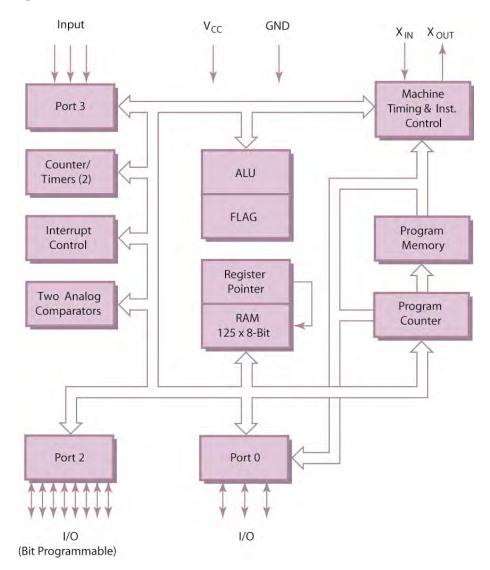
- 14 I/O Lines
- 6 Vectored, Prioritized Interrupts (3 Falling Edge, 1 Rising Edge, 2 Timers)

BENEFITS

General Applications

- Onsite peripheral control of DC fan motors, relays, pumps and valves
- Peripheral control in environments spanning extreme temperature ranges
- Can be mounted in high-temperature and high-power motor assemblies
- Can be mounted with sensors in heat chambers and power generators
- General-purpose control in engine, generator and high-temperature HVAC compartments
- Localized intelligence in extreme temperature spaces

Block Diagram

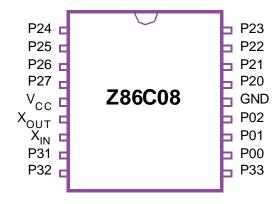


BENEFITS

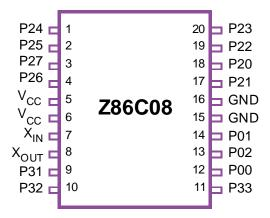
General Applications

- Can be used in conjunction with sensors in cooling systems, fluid reservoirs and gearboxes
- Fault detection
- Extended equipment longevity
- . Multiple reuse of equipment
- Reduced or no heat shield requirements
- Eliminated requirement for extra wiring and heat shields

Pin-Outs and Pin Direction



Z86C08 18-Pin DIP/SOIC Configuration



Z86C08 20-Pin SSOP Configuration

Development and Support Tools

The following development tools are available for programming and debugging the Z86C08 High Temperature ROM device:

- Z86CCP01ZEM Emulator/Programmer
- Z86E08 One-Time Programmable (OTP) EPROM (-40°C to +105°C)
- Z86E0700ZDP 18-Pin SOIC to 18-Pin DIP Adapter
- Z86E0200ZDH 20-Pin SSOP to 18-Pin DIP Adapter

Electrical Features Summary

• 3.5V-5.5V Operating Range @ -40°C to +150°C High Temperature

APPLICATIONS

Natural Resource Exploration/Production

- Can be mounted in drill heads for sensor monitoring
- Control valves at exploration probe
- · Detect fault conditions
- Perform measurements at exploration probe or drill
- Evolve your cost savings from one-time use to multiple-use equipment

Z86C08 Device Specification

Device	Applications	Package	ROM	RAM (Bytes)	Comparators	I/0	Timers
Z86C08	General-Purpose MCU	18PDIP/SOIC, 20SSOP	2KB	125	2	14	2

Ordering Information

Part	PSI	Description
Z86C08	Z86C0812PPC	18-Pin DIP High Temperature
	Z86C0812SPC	18-Pin SOIC High Temperature
	Z86C0812HPC	20-Pin SSOP High Temperature



Warning: DO NOT USE THIS PRODUCT IN LIFE SUPPORT SYSTEMS.

LIFE SUPPORT POLICY

ZILOG'S PRODUCTS ARE NOT AUTHORIZED FOR USE AS CRITICAL COMPONENTS IN LIFE SUPPORT DEVICES OR SYSTEMS WITHOUT THE EXPRESS PRIOR WRITTEN APPROVAL OF THE PRESIDENT AND GENERAL COUNSEL OF ZILOG CORPORATION.

As used herein

Life support devices or systems are devices which (a) are intended for surgical implant into the body, or (b) support or sustain life and whose failure to perform when properly used in accordance with instructions for use provided in the labeling can be reasonably expected to result in a significant injury to the user. A critical component is any component in a life support device or system whose failure to perform can be reasonably expected to cause the failure of the life support device or system or to affect its safety or effectiveness.

Document Disclaimer

©2013 Zilog, Inc. All rights reserved. Information in this publication concerning the devices, applications, or technology described is intended to suggest possible uses and may be superseded. ZILOG, INC. DOES NOT ASSUME LIABILITY FOR OR PROVIDE A REPRESENTATION OF ACCURACY OF THE INFORMATION, DEVICES, OR TECHNOLOGY DESCRIBED IN THIS DOCUMENT. ZILOG ALSO DOES NOT ASSUME LIABILITY FOR INTELLECTUAL PROPERTY INFRINGEMENT RELATED IN ANY MANNER TO USE OF INFORMATION, DEVICES, OR TECHNOLOGY DESCRIBED HEREIN OR OTHERWISE. The information contained within this document has been verified according to the general principles of electrical and mechanical engineering.

Z8 is a trademark or registered trademark of Zilog, Inc. All other product or service names are the property of their respective owners.



Zilog and the Zilog logo are registered trademarks of Zilog, Inc. in the United States and in other countries.

ENGINEERING NOTES